

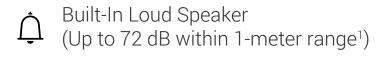
CH1

Smart Wi-Fi Chime

* Compatible EZVIZ Video Doorbells models include DB2, DB2 Pro, DB2-B, and DB2-B Pro.

Create a better ring for your smart home

Optimize your EZVIZ doorbell with the thoughtfully-designed indoor chime. The CH1 blends with style into any room in your home. Customize the CH1 with the flexible audio tone options that best suit your vibe.














Compact Design




Know instantly when your visitors arrive

As soon as someone presses your EZVIZ doorbell at your front door, you will get a real-time audio notification from the CH1, even if your phone is out of reach. The chime reaches up to 72 dB with in a 1-meter radius, so you can hear the ring loud and clear.







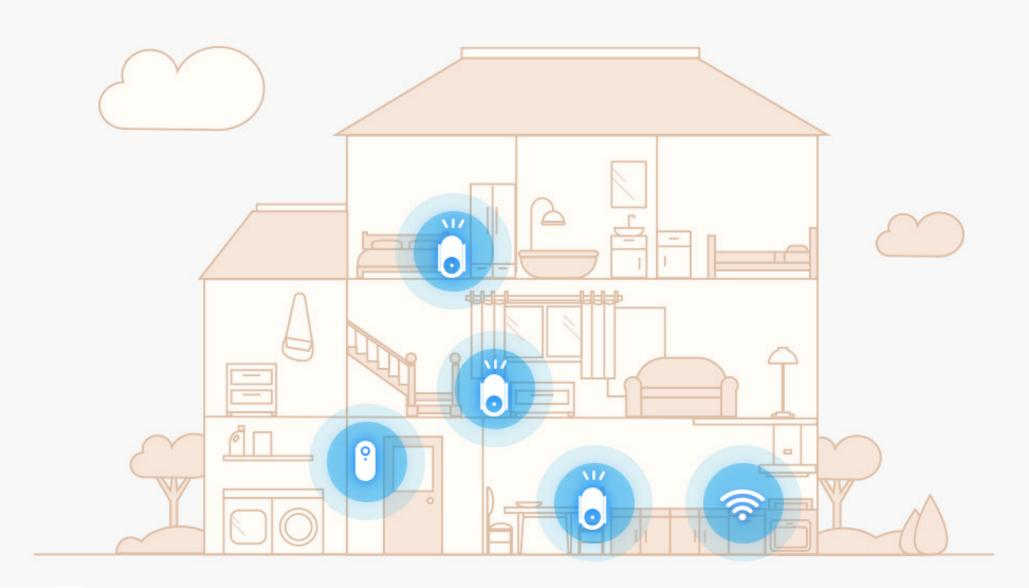
Find the perfect ring for your sweet home

No more ear-piercing sound to startle you! Choose from 20 custom tunes to please your ear. Feel free to adjust the volume to just the right level, or mute it when you don't want to be disturbed.

- 20 Notification Ringtones
- Adjustable Volume
- Mute Option for Private Hours

Hear every ring, in every room

In bigger homes, place multiple chimes in different areas – from the living room to the hallway, bedrooms, and basement – to amplify coverage. This way, you won't miss a single visitor even when you're far from the door.





A perfect companion for a boosted connection

The chime also works as an internet booster to better keep your EZVIZ battery doorbell online – which many other wireless doorbells struggle with.

1 Data from EZVIZ Lab's test results under standard conditions.

Specifications Model CS-CH1-A0-10AWFK

Audio

Ringtone Supports up to 20 options with adjustable volume

Audio Output Built-in high-power speaker

(Up to 72 dB in 1 meter)

Network

Protocol EZVIZ Cloud Proprietary Protocol

Interface Protocol EZVIZ Cloud Proprietary Protocol

Wi-Fi Standard IEEE802.11b, 802.11g, 802.11n

Frequency Range 2.4 GHz ~ 2.4835 GHz

Channel Bandwidth Supports 20 MHz

Security 64 / 128-bit WEP, WPA / WPA2, WPA-PSK / WPA2-PSK

Transmission Rate 11b: 11 Mbps, 11g: 54 Mbps, 11n: 150 Mbps

Antennas Dual external antennas

General

Operation Conditions -10°C to 45°C (14°F to 113°F),

humidity 95% or less (non-condensing)

Dimensions $101 \times 64 \times 32 \text{ mm} (3.98 \times 2.52 \times 1.26 \text{ inch})$

Package Dimensions $113 \times 85 \times 95 \text{ mm} (4.45 \times 3.35 \times 3.74 \text{ inch})$

Power Consumption Max. 5W

Power Supply AC 100 ~ 240V

Net Weight 87 g (3.07 oz)

Weight with Package 178 g (6.28 oz)

Reset button Yes

In the box

- CH1 Chime
- Quick Start Guide
- Regulatory Information

Certifications:

UL / FCC / CE / WEEE / REACH / RoHS